

May 14, 2024

To,

BSE Limited : Code No. 500031

Phiroze Jeejeebhoy Towers, Dalal Street, Mumbai 400 001.

National Stock Exchange of India Limited

Exchange Plaza, Bandra Kurla Complex, Bandra (East), Mumbai 400 051.

Dear Sir/Madam,

Sub.: <u>Presentation on the Financial Results of Bajaj Electricals Limited ("the Company") for the fourth quarter and financial year ended March 31, 2024</u>

: BAJAJELEC - Series: EQ

The presentation on the Financial Results of the Company for the fourth quarter and financial year ended March 31, 2024, is enclosed herewith.

We request you to take the above on record.

Thanking you,

Yours Faithfully, For Bajaj Electricals Limited

Prashant Dalvi Chief Compliance Officer & Company Secretary

Encl.: As above.







Investor Presentation Q4 FY'24 May 14, 2024



## **Disclaimer**

The material that follows is a Presentation of general background information about the activities of Bajaj Electricals Limited ("Company") or its subsidiary or joint venture or associate (together with the Company, the "Group") as at the date of the Presentation or as otherwise indicated. It is information given in summary form and does not purport to be complete and it cannot be guaranteed that such information is true and accurate. This Presentation has been prepared by and is the sole responsibility of the Company. By accessing this Presentation, you are agreeing to be bound by the trading restrictions. It is for general information purposes only and should not be considered as a recommendation that any investor should subscribe to or purchase the Company's equity shares or other securities.

This Presentation includes statements that are, or may be deemed to be, "forward-looking statements". These forward-looking statements can be identified by the use of forward-looking terminology, including the terms "anticipates", "believes", "estimates", "expects", "intends", "may", "plans", "projects", "seeks", "should", "will", in each case, their negative or other variations or comparable terminology, or by discussions of strategy, plans, aims, objectives, goals, future events or intentions. These forward-looking statements include all matters that are not historical facts. They appear in a number of places throughout this Presentation and include statements regarding the Company's intentions, beliefs or current expectations concerning, amongst other things, its results or operations, financial condition, liquidity, prospects, growth, strategies and the industry in which the Company operates. By their nature, forward-looking statements involve risks and uncertainties because they relate to events and depend on circumstances that may or may not occur in the future. The factors which may affect the results contemplated by the forward looking statements could include, among others, future changes or developments in (i) the Group's business, (ii) the Group's regulatory and competitive environment, and (iii) political, economic, legal and social conditions in India or the jurisdictions in which our Group operates.

Forward-looking statements are not guarantees of future performance including those relating to general business plans and strategy of the Company, its future outlook and growth prospects, and future developments in its businesses and its competitive and regulatory environment. No representation, warranty or undertaking, express or implied, is made or assurance given that such statements, views, projections or forecasts, if any, are correct or that the objectives of the Company will be achieved. There are some important factors that could cause material differences to Company's actual results. These include (i) our ability to successfully implement our strategy (ii) our growth and expansion plans (iii) changes in regulatory norms applicable to the Company (iv) technological changes (v) investment income (vi) cash flow projections etc. The Company, as such, makes no representation or warranty, express or implied, as to, and does not accept any responsibility or liability with respect to, the fairness, accuracy, completeness or correctness of any information or opinions contained herein. The information contained in this Presentation, unless otherwise specified is only current as of the date of this Presentation. The Company assumes no responsibility to publicly amend, modify or revise any forward-looking statements, on the basis of any subsequent development, information or events, or otherwise. Unless otherwise stated in this Presentation, the information contained herein is based on management information and estimates. This document is just a Presentation and is not intended to be and does not constitute a "prospectus" or "offer document" or a "private placement offer letter" or an "offering memorandum" or an "offer" or a solicitation of any offer to purchase or sell any securities.



## **Table of Contents**

- Q4 FY'24 FMEG Performance Overview
- 2 Financial Highlights
- 3 Business Highlights



## **Table of Contents**

- 1 Q4 FY'24 FMEG Performance Overview
- 2 Financial Highlights
- 3 Business Highlight



## **Q4 FY'24 – Performance Overview**



Core FMEG Performance (Contracted by c.8% on YoY basis on account of weakness in appliances and GT)

- Consumer Products (CP) Segment: Dropped mainly due to contraction in appliances
- Lighting Solutions (LS) Segment: Contraction on account of LED price erosion and high base effect in professional lighting



#### **Channel Highlights**

- GT witnessed demand slowdown, leading to drop of c.3%
- Strong double-digit growth across key alternate channels MFR (c.17%), E-Com (c.25%) & Exports (c.25%)



#### **Cash Position**

- Healthy cash flow from operations of INR 147 Cr mainly on account of working capital optimisation
- Strong Balance Sheet with C&CE and surplus investments to tune of INR 305 Cr
- Credit Rating: Long Term CRISIL AA-/ Stable (Upgraded from CRISIL A+)



## **Table of Contents**

- 1 Q4 FY'24 FMEG Performance Overview
- 2 Financial Highlights
- 3 Business Highlights



## Q4 FY'24 – Profit & Loss Statement

(INR Cr)

Particulars	Q4 FY'24	Q4 FY'23	YoY (%)	Q3 FY'24
Revenue from Operations	1,188	1,292	(8.0%)	1,228
Less : COGS	851	908	(6.3%)	871
Gross Margin	337	384	(12.3%)	357
Staff Cost	83	88	(5.9%)	96
Other Expenses	205	202	1.5%	204
Depreciation and Amortisation	30	22	34.9%	30
Add : Other Income	22	21	8.8%	43
EBIT for continuing operations	42	93	(54.8%)	71
As % of Revenue	3.5%	7.2%		5.8%
Less : Finance Cost	18	12	46.7%	20
PBT for continuing operations	24	81	(69.8%)	50
Less: Taxes	(5)	28		13
PAT for continuing operations	29	53	(44.7%)	37
As % of Revenue	2.5%	4.1%		3.0%

## Commentary

**Revenue:** Dropped on account of weakness in appliances and general trade

**Gross Margin:** Dropped on account of higher discounting

**Depreciation:** Increase due to capitalisation of leases for new warehouses, investment in moulds, new HO

**Other Income:** Includes INR c.4 Cr of interest on income-tax refund and INR c.4 Cr of treasury income

**Finance Cost** - Includes interest on vendor financing to the tune of INR c.11 Cr and interest on lease liability of INR c.5 Cr



## Q4 FY'24 – Segment Details

#### **Segment Revenue**

Particulars	Q4 FY'24 (Cr)	Q4 FY'23 (Cr)	YoY (%)	Q3 FY'24 (Cr)
Consumer Products	917	987	(7.0%)	957
Lighting Solutions	271	305	(11.3%)	272
Total Revenue	1,188	1,292	(8.0%)	1,228

# Segment Results

	Q4 FY'24		Q4 FY'23		Q3 FY'24	
Particulars	EBIT (Cr)	EBIT (%)	EBIT (Cr)	EBIT (%)	EBIT (Cr)	EBIT (%)
Consumer Products	16	1.8%	65	6.6%	16	1.7%
Lighting Solutions	23	8.5%	23	7.5%	23	8.4%
Total*	42	3.5%	93	7.2%	71	5.8%

<sup>\*</sup>Total includes other un-allocable income & expense

#### Commentary

#### **Consumer Products Segment:**

- Growth in fans and Morphy Richards offset by drop in appliances
- Margins under pressure due to discounting and operating de-leverage

#### **Lighting Solutions Segment:**

- Drop on account of LED price erosion in consumer lighting and higher base effect in professional lighting
- EBIT improved on account of gross margin improvements



## **Cash Flow Summary: FY'24**

Particulars	INR Cr
Profit Before Tax	173
Adjustments for :	
Non-Cash items	116
(Increase) / Decrease in Working Capital	70
Taxes Paid	(3)
Discontinued operations	(3)
Net Cash from Operating Activities (A)	353
Capital Expenditure (net of sale proceeds)	(131)
Surplus funds invested	(130)
Interest received	51
Net Cash (used in) /from investing activities (B)	(210)
Proceeds from exercise of share options	5
Proceeds/ (Repayment) of Borrowings	-
Payment of Lease Liabilities	(29)
Interest Paid	(62)
Dividend Paid	(46)
Net Cash (used in) /from financing activities (C)	(132)
Net increase / (decrease) in Cash & Bank balances	11
Opening Balance of Cash/Bank Balances	342
Cash transferred pursuant to demerger	(238)
Closing Balance of Cash/Bank Balances	114

## Commentary

### <u>Cash Flow from Operating Activities</u> (CFO):

 Positive CFO of INR 353 Cr contributed by improved working capital and operating profits

#### **Cash Flow from Investing Activities:**

 Investment towards new moulds for new and refreshed products

#### **Cash Flow from Financing Activities:**

Dividend and interest repaid to the tune of INR 108 Cr



## **Cash Position**

(INR Cr)

Particulars	As on Mar'24	As on Dec'23	As on Mar'23
Cash & Cash Equivalent	114	71	342
Investment (surplus funds)	191	126	69
Sub-Total	305	198	411
Gross Debt	-	-	-
Net Position	305	198	411
Net Worth	1,441	1,413	1,907

- CRISIL ratings:
  Long Term Rating CRISIL AA-/ Stable
- Short Term Rating CRISIL A1+



## FY'24 – Profit & Loss Statement

(INR Cr)

Particulars	FY'24	FY'23	YoY (%)
Revenue from Operations	4,641	4,889	(5.1%)
Less : COGS	3,287	3,381	(2.8%)
Gross Margin	1,354	1,508	(10.2%)
Staff Cost	365	344	6.2%
Other Expenses	730	789	(7.6%)
Depreciation and Amortisation	110	74	48.5%
Add : Other Income	86	45	92.0%
EBIT for continuing operations	237	346	(31.6%)
As % of Revenue	5.1%	7.1%	
Less : Finance Cost	63	44	45.5%
PBT for continuing operations	173	302	(42.8%)
Less: Taxes	37	87	
PAT for continuing operations	136	215	(36.9%)
As % of Revenue	2.9%	4.4%	

## **Segment Revenue**

Particulars	FY'24 (Cr)	FY'23 (Cr)	YoY (%)
Consumer Products	3,604	3,764	(4.3%)
Lighting Solutions	1,037	1,125	(7.8%)
Total Revenue	4,641	4,889	(5.1%)

## **Segment Results**

	FY'24		FY'23	
Particulars	EBIT (Cr)	EBIT (%)	EBIT (Cr)	EBIT (%)
Consumer Products	114	3.2%	248	6.6%
Lighting Solutions	80	7.7%	88	7.8%
Total*	237	5.1%	346	7.1%

<sup>\*</sup>Total includes other un-allocable income & expense



## **Table of Contents**

- 1 Q4 FY'24 FMEG Performance Overview
- 2 Financial Highlights
- 3 Business Highlights

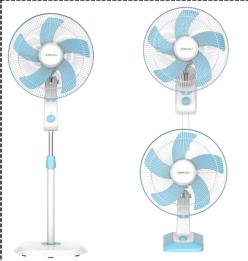


## **New Product Launches: Fans & Appliances (BAJAJ)**

#### 47\* Launches











#### **ARIOSO BLDC PLUS**

- Energy Efficient BEE 5 Star Rated BLDC Fan with Super5Tuff Technology
- · Unique Adjustable Canopy for Easy Installation

#### **CLASSICO SLEEK**

- Energy Efficient BLDC Fan
- Sleek Compact Design for **Enhanced Aesthetics**
- High Power Density Motor
- 2 color options in Wooden Finish & 3 color options in Natural finish

#### **PENTA ROBUSTO TPW**

- Aerodynamic design 5 blades
- DuraBreeze Technology: Designed for 50% More Lasting Air Comfort
- LubriGuardTM, DustGuardTM,
   Powerful Air Flow ThermoSafeTM XL Bush Bearing: 50% Extra Motor Warranty

#### **ELEVATE 90 DIGI**

- Bajaj DuraTuff Pro Motor with 3-year warranty
- Bajaj DuraMarine Pro Pump with 3-year warranty
- Anti-Bacterial Hexacool Master

#### XFORCE 100 (Semicommercial)

- Bajaj DuraMarine Pump with 2year warranty
- Anti-Bacterial Hexacool Master
- Powerful Air Flow
- 17 inches Aluminum Fan Blade Size

\*No. of SKUs 13



## **New Product Launches: Morphy Richards**

### 8\* Launches











#### **Dual Basket Air Fryer**

- 2500W power
- 2 independent basket with 4.5L capacity each
- · Large digital display
- 10 Preset Menus, Match cook and Smart Finish functions

#### **Storm Blender**

- 1000W copper motor
- 4 preset menus
- 8 step speed controls
- 8-leaf octa-cut stainless steel blade

#### **30CGD Microwave Oven**

- 30L capacity
- 220 autocook menu
- In build dehydrator
- Anti bacterial & Anti fungal cavity

#### **TetraGrind 3Jar 750W MG**

- 750W, 20000 RPM Motor
- 3 stainless steel jars with handles
- Dome lid in wet jar

#### **ProMix Hand Mixer**

- 300W copper motor
- 5 speed controls
- Overheating protection

\*No. of SKUs 14



## New Product Launches: Cookware (Bajaj & Nirlep)

## 18\* Launches

Size & capacity variation of existing range







#### **NutriHealth Pro (NHPro)**

- With Silver Ion Coating → kills 99% Bacteria
- 3 Layer Spray Coating with spatter finish
- Soft Touch Handle
- 18 months of Guarantee

#### **NutriHealth (NH)**

- With Silver Ion Coating → kills 99% Bacteria
- 5 Layer Coating
- Sturdy Handle
- **PFOA Free**
- 12 months of Guarantee

#### **NutriHealth Pro Pressure** Cooker (NHPro) Range

- Nutri Vent: Advanced Nutrition Retention technology
- Unidirectional Steam Release
- Unique Clip Lock
- Food Grade Nitrile Rubber Gasket

15 \*No. of SKUs,



## **New Product Launches: Nex**









#### **DRYFT A95 BLDC IoT**

- Works with Alexa, Google & NEX app
- ABS Blades with SharqFin for low noise and Minimum Air Drag
- 41W BLDC Motor with 5-star Rating

#### **GLYDE A80 BLDC**


- IR Based Remote control operation
- Al Blades with Adjustable Down Rod
- 33W BLDC Motor with 5-star Rating

ABS : Acrylonitrile Butadiene Styrene



## **New Product Launches: Consumer Lighting**

## 31\* Launches









#### **BEAM PRO LED BATTEN 20W CDL**

- Lumen Efficacy of 100 lm/W
- Aesthetically superior Square profile made from engineering plastic
- Soothing Light
- Voltage Surge Protection of 4kV
- Wide Operating Voltage of 100V-300V, sustains 400V for 4 hours
- Long life of 25000 hours

# IVORA COMPACT DOWNLIGHT 3W 3-IN-1 CCT/COLOUR

- Available in 2 Options
  - Multi CCT (CW WW NW)
  - Multi Colour (Red Blue Pink)
- Compact Design for small places
- Voltage Surge Protection of 3.5 kV
- Wide Operating Voltage Range (100 300V)
- Long life of 25000 hours

#### CELESTA LED DEEP DOWNLIGHT 5W, 9W

- Lumen Efficacy of 90 lm/W
- LED Back-Lit Technology
- Voltage Surge Protection of 2.5 kV
- Wide Operating Voltage Range (150 – 300V)
- Long life of 25000 hours
- Available in 6 different colours

#### IVORA PLUS LED PANEL

- Lumen Efficacy of variants 90 lm/W
- LED Back-Lit Technology
- Voltage Surge Protection of 3 kV
- Wide Operating Voltage Range (100 – 300V), sustains 400V for 4 hours
- Soothing Light
- Long life of 25000 hours

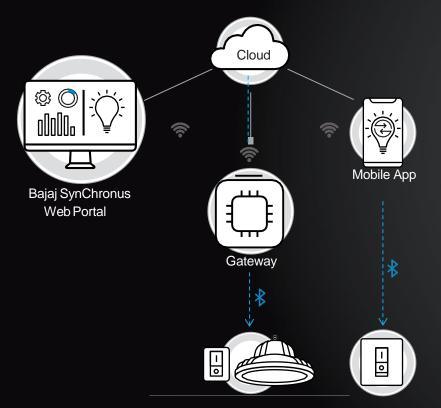
\*No. of SKUs



## **New Product Launches: Professional Lighting**

# NWABAY

High-Efficacy Highbay



Offers a remarkable efficacy of 160 lm/w, also has an economical option of 130 lm/W

Innovative design to enhance workspace aesthetics

Versatile application in varied environment with temperature ranging from -20°C to 50°C

XE version is with EMI/EMC compliant IP 67 rated constant current driver.




SYNCHR@NOUS ENABLED

ACHIEVING INDUSTRY 4.0 GOALS WITH SMART LIGHTING SOLUTIONS



## **New Product Launches: Professional Lighting**






## **Professional Lighting Installations**

# **Tunnel Lighting | Mumbai Coastal Road**

- Best-in-Class LED Luminaires:
  - Optimal brightness and color rendition
  - Fire retardant polycarbonate lens
  - Luminaire mounted on specialised stainless-steel brackets
- Smart Lighting Control System:
  - Dynamic lighting according to traffic flow, weather and time
  - Integration with MCGM's command and control center





## **Professional Lighting Installations**

**Anna Indoor Stadium, Trichy Venue of Khelo India, January 2024** 



**Solar Steet Lighting | Trichy Bypass** 





# **Professional Lighting Installations**

## Landscape Lighting | CPWD, Andaman & Nicobar Island





# **Market Activation | Bajaj**













## **Morphy Richards | Café Artisan Launch Event**



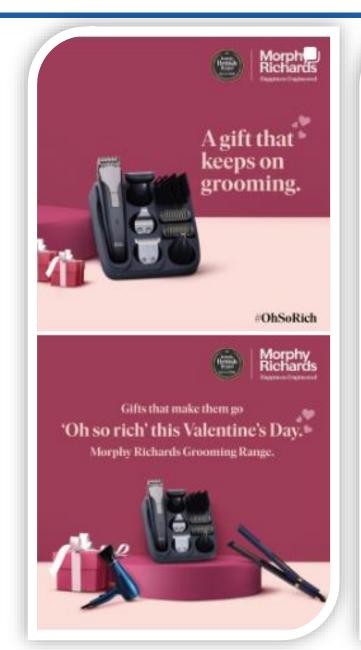










## **Valentine's Day Campaign | Morphy Richards**








## **Market Activation | Morphy Richards**





FEEL THE FUTURE.

Nex Trade Meet -Delhi







## **Go-To-Market Initiative: Consumer Lighting**

Kicked off pilot for Go-To-Market initiatives in 5 markets



**Distributor Meet** 




LAS T-Shirts Distribution



**Electricians Meet** 



**Bulb Tester Unit placement** 



**POSM Distribution** 



Retailer Meet




## **Awards & Recognition**



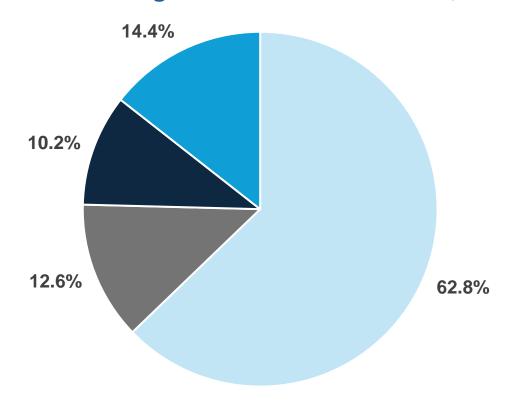
#### **DMA Asia Echo Award 2023**

Recognition of the BAJAJ "Built For Life" transformation campaign for elevating the brand with relevance to modern consumers





## **Shareholding Pattern as on 31st March, 2024**



- Promoter and Promoter Group
- Foreign Institutional Investors

- Domestic Institutional Investors
- Others/Retail Investors

#### **Proposed Dividend**

Proposed dividend per share (INR)	3
Proposed dividend (%)	150%
Proposed dividend Payout Ratio (%)*	26.2%

<sup>\*</sup>on standalone PAT

## **Bajaj Electricals Limited**

CIN: L31500MH1938PLC009887



Regd. Office: 45/47, Veer Nariman Road, Fort,

Mumbai 400023



Website: www.bajajelectricals.com

## IR related queries (Bajaj Electricals Limited):



Suketu Shah (<u>suketu.shah@bajajelectricals.com</u>) Ankit Bahal (<u>ankit.bahal@bajajelectricals.com</u>)